

### Disclaimer

VaR Capital Ltd is a limited company incorporated in England and Wales with registration number 09159540. UK registered office 42, Brook Street, London W1K 5DB. VaR Capital Ltd is authorised and regulated by the Financial Conduct Authority (FCA). Firm reference number 718558.

The views expressed in this report are not intended as an offer or solicitation for the purchase or sale of any investment or financial instrument. The views reflect the views of VaR Capital Limited at the date of this document and, whilst the opinions stated are honestly held, they are not guarantees and should not be relied upon and may be subject to change without notice.

The information contained in this document does not constitute investment advice and should not be used as the basis of any investment decision. References to specific securities are included for the purposes of illustration only and should not be construed as a recommendation to buy or sell these securities. VaR Capital has not considered the suitability of this investment against any specific investor's needs and/or risk tolerance. If you are in any doubt, please speak to your financial adviser.

The performance data displayed is unaudited and is designed only to provide summary information and the report does not explain the risks involved in investing in the markets. Performance is shown after deduction of costs but excluding management charges, and on the basis of income being reinvested. Past performance is not a guide to future performance. The value of the securities and the income from them can go down as well as up and you may not get back the full amount originally invested. The value of overseas investments will be influenced by the rate of exchange.

### Summary

#### **Market Overview:**

- Bonds and Equities have done quite well year to date despite trade war escalations; slowdown in global growth; Brexit uncertainty and endless tweets from President Trump
- We expect both bond and equity markets to generate lower returns with higher volatility in the next few quarters

#### Positioning

- Overall, we are being defensive and aiming to take profit to lock in gains from the first part of the year where relevant
- Since we are in latter innings of an economic bull cycle, our equity positioning is defensive with focus on higher quality, secular growth and event names
- In the bond space, we continue to be underweight high yield and have increased our allocation to floating rate bonds

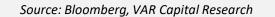
## Market Update

#### Market performance

- Equities: Despite becoming more volatile predominantly as a result of worries about trade war escalations and potentially inadequate central bank policy response to a macroeconomic slowdown, equity market performance in most developed market regions remains strong YTD.
- Bonds: Bond yields across the curve have declined rapidly both in the US and Europe and are now at multi year lows. Following a 25bps benchmark rate cut by the Fed, the first cut in a decade, market participants focus on the next central bank policy move at the end of 2019 (expected to cut by another 50bps).
- **Commodities:** Gold continues to be in favour, advancing close to 19% YTD, on the back of global recession fears.
- **Currencies:** Continuous Brexit uncertainty keeps fuelling GBP volatility, while Fed actions have an ongoing impact on USD.

#### Key risks to watch

- The market has been experiencing more volatility throughout August on the back of President Trump's continuous exchange with China on higher and potentially more widespread tariffs
- Apart from trade war escalations, other key risks we are observing closely include: slowdown in global growth, central bank policy mistake and geopolitical risks





Key factor	Risk
Macro risks	Deteriorating global growth driven particularly by the US and Chinese
	economies
Trade war	Further tariffs imposed by the US/China/EU de-stabilising the already fragile global economy as well as financial markets
Central bank policy	Central banks around the world not responding to weaker growth adequately and in a timely manner, particularly the US FED
Geopolitics	Escalation of political unrest in the Middle East or Asia, upcoming elections, oil price volatility

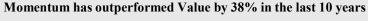
### Factors Dominate: Momentum versus Value

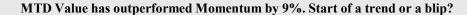


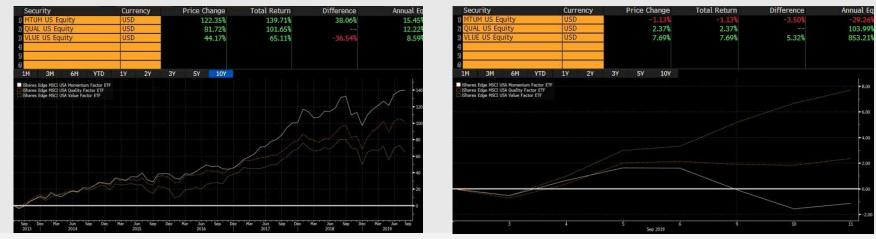
One of the most striking features of this bull market has been the absolute dominance of the "momentum" factor versus the more traditional "value" factors. Banks, construction, autos, and chemicals now form the value bucket, trading at relatively low multiples. Momentum sectors now include tech, staples and pharma (plus biotech) and being overweight these sectors has been key to outperformance.

#### **Momentum Dominates**

• Any serious recovery in value stocks will require rates to rise, inflation expectations to rise, and confidence that economic growth is on a stable footing. Our portfolios remain well diversified, but even small changes in these expectations might cause big changes in the momentum/value divergence and we are watching this closely.







Source: Bloomberg, VAR Capital Research

Equities

# Equity Outlook

# S&P 500 is currently trading on a c.16x 2020 earnings multiple which is in line with its 10 year average so equity valuations don't seem particularly stretched at the moment

• Expectations for 2Q corporate earnings were quite negative and while not shooting the lights out, companies overall surprised the market positively

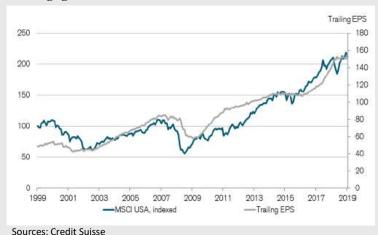
#### Equity strategy

Valuation & Earnings

- In the face of slowing economic growth globally, companies capable of generating high revenue and earnings growth irrespective of the general macroeconomic environment will in our view continue outperforming the market; we are therefore selectively overweight certain high growth stocks in the tech space
- We also increased our exposure to high quality stocks which tend to perform better in periods of heightened volatility

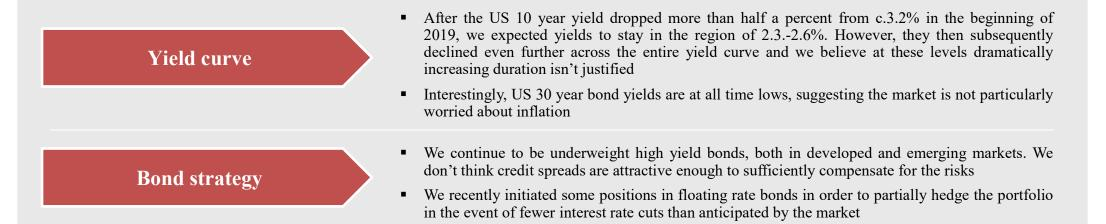


#### Earnings growth in the US still looks solid

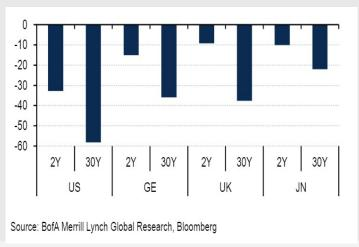


### Bond Outlook

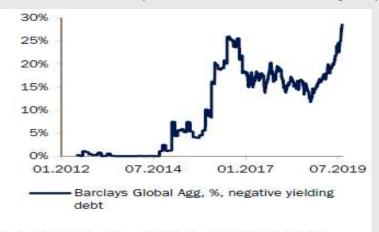
### Bonds



#### Global rate curves have flattened since the July FOMC (bps)



Almost 30% of the Barclays Global Bond index now has a negative yield



Source: Macrobond, J. Safra Sarasin, 15.08.2019

### Disclaimer

VaR Capital Ltd is a limited company incorporated in England and Wales with registration number 09159540. UK registered office 42, Brook Street, London W1K 5DB. VaR Capital Ltd is authorised and regulated by the Financial Conduct Authority (FCA). Firm reference number 718558.

The views expressed in this report are not intended as an offer or solicitation for the purchase or sale of any investment or financial instrument. The views reflect the views of VaR Capital Limited at the date of this document and, whilst the opinions stated are honestly held, they are not guarantees and should not be relied upon and may be subject to change without notice.

The information contained in this document does not constitute investment advice and should not be used as the basis of any investment decision. References to specific securities are included for the purposes of illustration only and should not be construed as a recommendation to buy or sell these securities. VaR Capital has not considered the suitability of this investment against any specific investor's needs and/or risk tolerance. If you are in any doubt, please speak to your financial adviser.

The performance data displayed is unaudited and is designed only to provide summary information and the report does not explain the risks involved in investing in the markets. Performance is shown after deduction of costs but excluding management charges, and on the basis of income being reinvested. Past performance is not a guide to future performance. The value of the securities and the income from them can go down as well as up and you may not get back the full amount originally invested. The value of overseas investments will be influenced by the rate of exchange.

